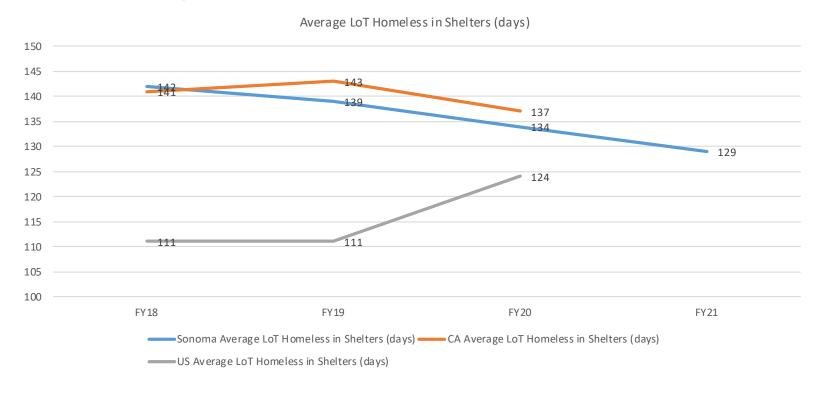
FY21 System Performance Measure

Average Length of Time Homeless In Shelters

A look at the average length of time homeless (in days) in Emergency Shelter and Transitional Housing programs for clients accessing those services.



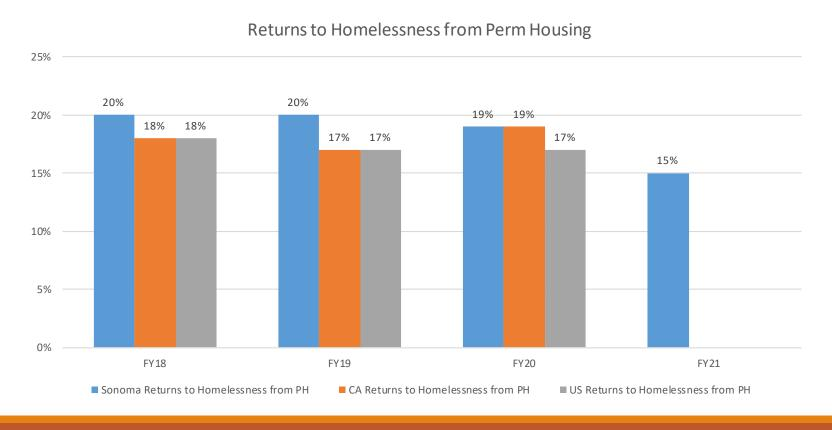
Average Length of Time Homeless

This measure looks at the average length of time homeless much like the prior chart. The main difference is that this one includes time homeless prior to entering our system of care and so is expected to display a longer average length of time homeless.



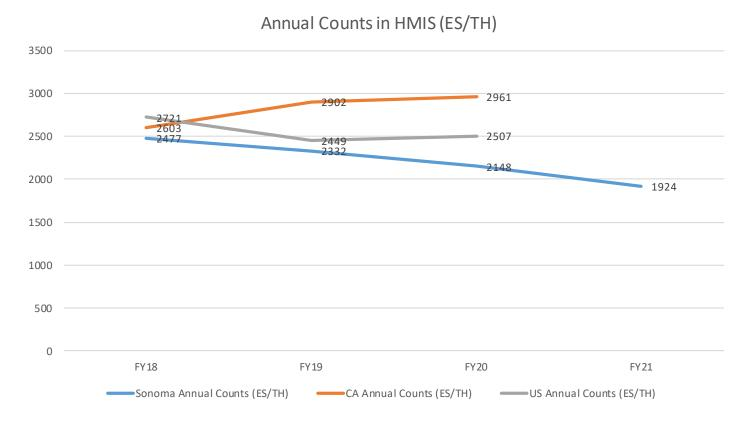
The Extent to which Persons who Exit Homelessness to Permanent Housing Destinations Return to Homelessness

The percentage of clients that return to homelessness within 2 years of an exit to a permanent housing destination.



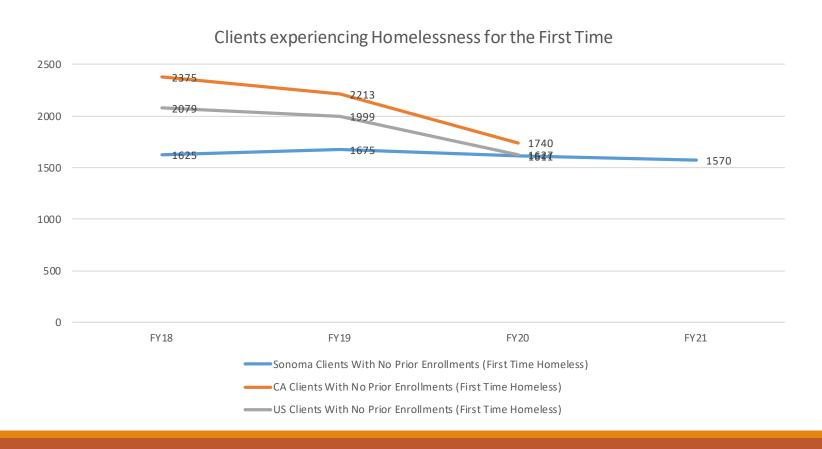
Change in Annual Counts

This measures the number of people in shelters in HMIS on an annual basis.



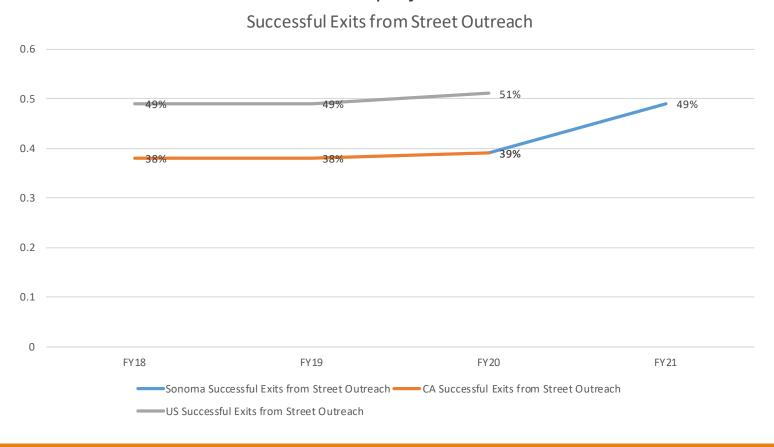
Change in the number of persons entering ES, SH, TH, and PH projects with no prior enrollments in HMIS (First time homeless)

This measures the number of people entering the system for the first time in the last two years.



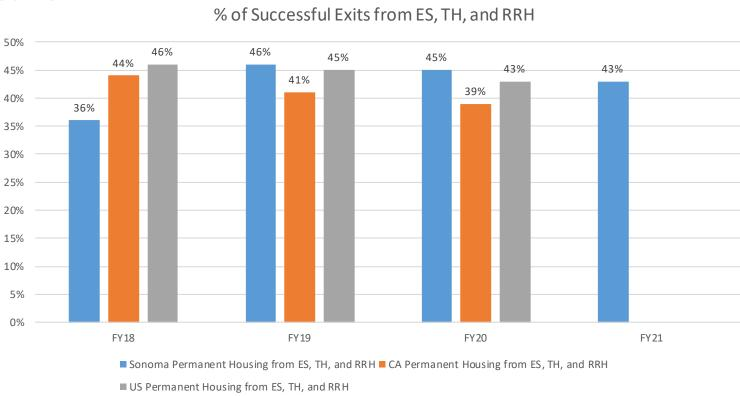
Change in SO exits to temporary destinations, some institutional destinations, and permanent housing destinations

Percentage of successful exits from Street Outreach projects



Change in ES, SH, TH, and PH-RRH exits to permanent housing destinations

Percentage of exits to permanent housing destinations from Emergency Shelters, Transitional Housing, and Rapid Rehousing programs.



Change in PH exits to permanent housing destinations or retention of permanent housing housing

Percentage of clients that retained housing in a permanent housing project (excluding Rapid Rehousing) or exited the project to a permanent housing destination.

% Retaining Housing or Exiting to Housing

